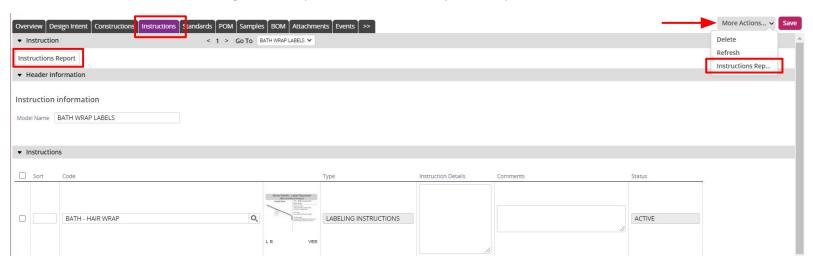


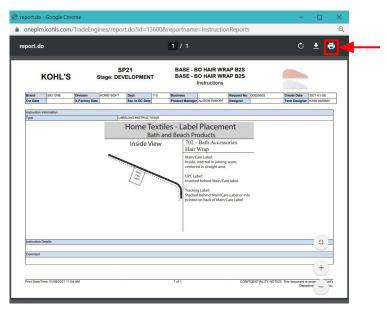
PRINTING

HOME ONLY: PRINTING INSTRUCTIONS REPORT

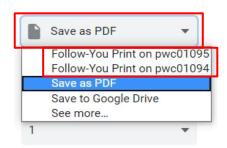
- 1. Navigate to the Instructions Tab.
- 2. Select More Actions > Design Intent Report **OR** click the hot key at the top.



3. A second window will pop up automatically generating PDF report for printing. Select the Print Icon to enter preview mode.



4. Follow computer settings to either save as PDF file OR print PDF.



CONFIDENTIALITY NOTICE: This document is property of Kohl's, Inc.

139