

Reference Guide

Accessing Kohl's Test Reports

Last Updated: 10/12/2021



onePLM URL: https://kohls.bamboorose.com/prod/plm.do

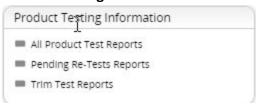
Accessing Kohls Test Reports

If you need to find and access a specific Test Report(s), you can use one of the following methods below.

Dashboard Queries

The following queries are available on your Dashboard.

Product Testing Information



All Product Test Reports

This query returns a listing of all Test Reports based on your Search criteria entered. Use this query to:

- View information regarding the Test Reports right within the query
- Access the Test Report page by clicking on the Test Report # to view any attached documents for the Test Report
- Export the query results to Excel using the 'Export to Excel(XLSX Format)' link

Trim Test reports

Use this query to find a listing of all **Trim** Test Reports only. Use this query to:

- View information regarding the Trim Test Reports right within the query
- Access the Test Report page by clicking on the Test Report # to view any attached documents for the Test Report
- Export the query results to Excel using the 'Export to Excel(XLSX Format)' link

Pending Re-Test reports

Use this query to find a listing of all Test Reports pending Re-Test Reports. Use this query to:

- View information regarding the Test Reports pending Re-Test Reports right within the query
- Access the Test Report page by clicking on the Test Report # to view any attached documents for the Test Report
- Export the query results to Excel using the 'Export to Excel(XLSX Format)' link

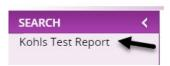
NOTE: See the "onePLM Search Tips and Tricks" Reference Guide for how to create your own views of the queries above and how to save your search criteria for easier use.



onePLM URL: https://kohls.bamboorose.com/prod/plm.do

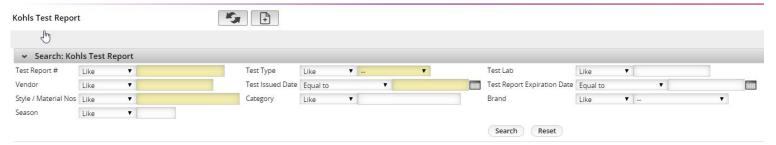
Left Navigation

Click on Kohls Test Reports in the left navigation under the SEARCH Panel in order to Search for a Test Report(s) to access.



Upon clicking Kohls Test Reports, the Kohls Test Reports Search window will open.

You can Search for a Test Report(s) by entering any of the following fields and clicking 'Search':



Once your search results display, you can access any of the test reports by clicking on the **Test Report #** or click on **"Click here to enter new search criteria"** to enter a different search.



When you click on a Test Report #, the associated Test Report page will open. From here you quickly access the other Test Reports from you search results by using the **arrows** or **Go To** drop down at the top of the page

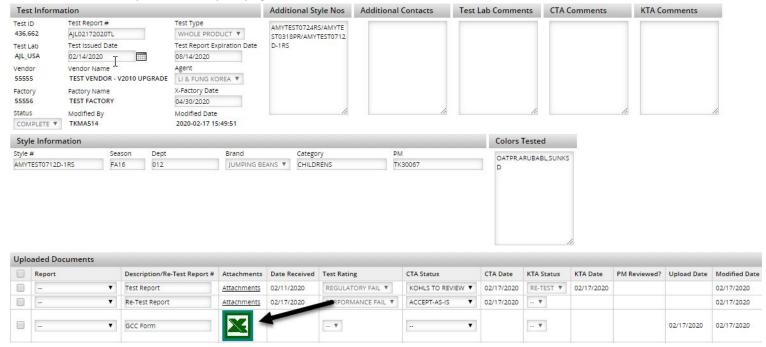


You can also go back to your Search Results by using the (Search List) button in the top right corner of the page

Viewing Documents

To View an uploaded document:

1. Search for and open a Test Report page



2. Click on the Attachment icon for the document you wish to view

The below pop-up window will open

3. Clicking on the Attachment icon in the pop-up window will open or download the selected document

